



Type CLS specification:

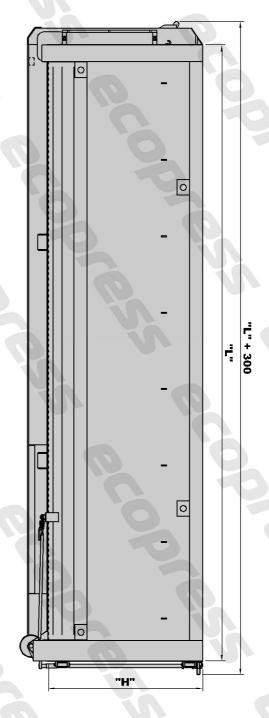
- Frame fully reinforced according to SS3021 (UNP200), DIN30722/SFS4417 (INP180)
- Rounded sides 3mm S355 (Hardox 450/Strenx 700 are available on demand as well 4mm/5mm thickness)
- Bottom 5mm S355 (Hardox 450/Strenx 700 are available on demand as well 3mm/5mm thickness)
- Full height front frame RHS160x80x5
- No bottom profiles, support reinforcement 4pcs
- Back beam 8mm Strenx 700
- Top rail profile 200x80x8mm Strenx 700
- Double side opening rear doors with 3, 4 or 5 hinges with grease nipple on each hinge with 12mm plates
- Hook-type locking mechanism (other types of locking mechanism are available on demand)
- Safety lock operated from the side
- Galvanized ladder on front wall
- Reflex decals
- Surface treatment:
 - shot blasting sa 2.5
 - inside 60µm alkyd primer
 - outside min 120μm 2K polyurethane EN ISO 12944 C3M

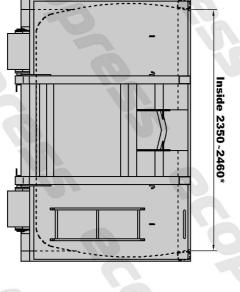
Options:

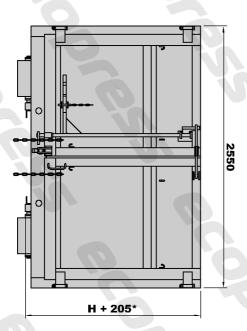
- Rolling tarpaulin cover
- Steel flat roof
- Steel arched roof
- Steel net roof (steel grid)
- Steel twin-sided roof
- Manual light mesh cover 270 degrees opening
- Sliding steel roof
- Fliptop roof solutions www.fliptop.se
- Cable winch for operation of roof
- Hydraulic manual pump
- Hydraulic combined pump (to operate with a drill)
- Lifting jack
- Steel plates on sides for logo stickers
- LOGO stickers and serial numbers
- Ladders on sides in back

Other extras are available on demand.









Model CLS

	CLS41	CLS40	CLS39	CLS37	CLS36	CLS34	CLS33	CLS31	CLS30	CLS28	CLS27	CLS26	CLS24	CLS23	CLS22	CLS20	CLS18	CLS17	Туре	
1000	2900	2800	2700	2600	2500	2400	2300	2200	2100	2000	1900	1800	1700	1600	1500	1400	1250	1200	H, mm	
	41.0	39.6	38.2	36.7	35.3	33.9	32.5	31.0	29.6	28.2	26.8	25.4	24.0	22.6	21.3	19.7	17.6	16.9	V, m³	

Length from 4000mm to 7500mm each 100mm (4000, 4100, 4200, etc) Locking device: Swedish lock / German lock / 7-lock

Frame: \$\$3021 / \$F\$4417 / DIN30722 \$\$\$ Sides: 2mm/3mm/4mm \$235/\$355/Hardox450 Bottom: 3mm/4mm/5mm \$235/\$355/Hardox450